KRISTINA DAM Studio



BAUHAUS TROLLEY

Powder-Coated Steel 72 L x 35 W x 77 H cm

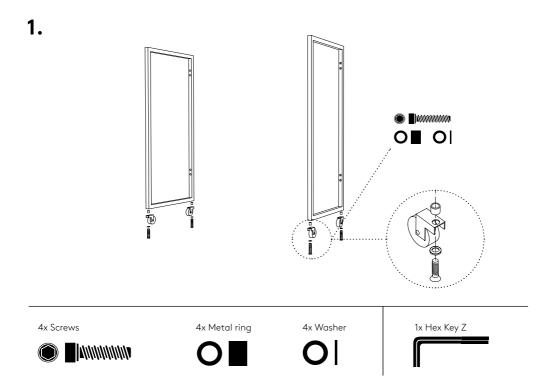
4x Screws 1x Hex Key Z 4x Washer 1x Hex Key Z \mathbf{O}

16x Screws

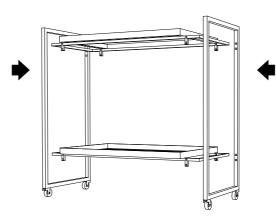


4x Metal ring



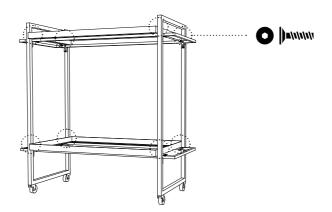



2.



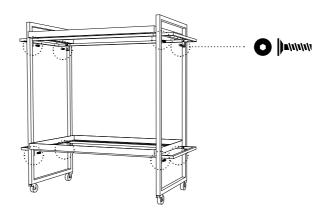
1. Place vertical frames in between the horizontal ones that all holes align.







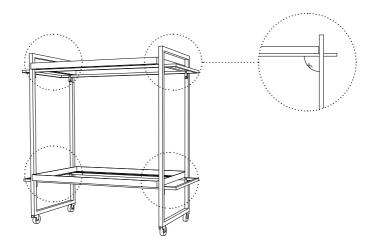
4.



3. Screw in the bottom level screws, but don't tighten the screws completely.



A
A
Screws



4. Aline the frame to create a right angle, than tighten all screws.

